

22-23 Climate Survey for Parents/Guardians

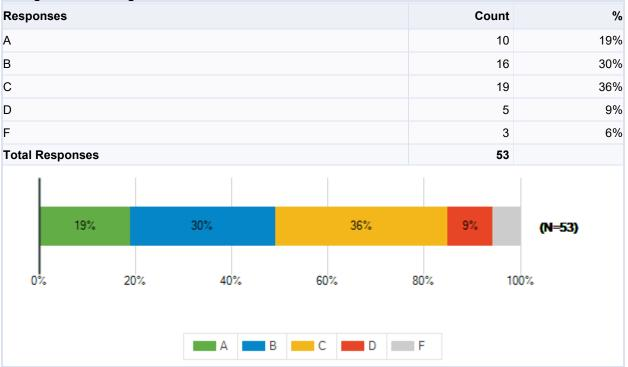
Survey Results

Terry High School

Lamar Consolidated ISD February 1 - 22, 2023



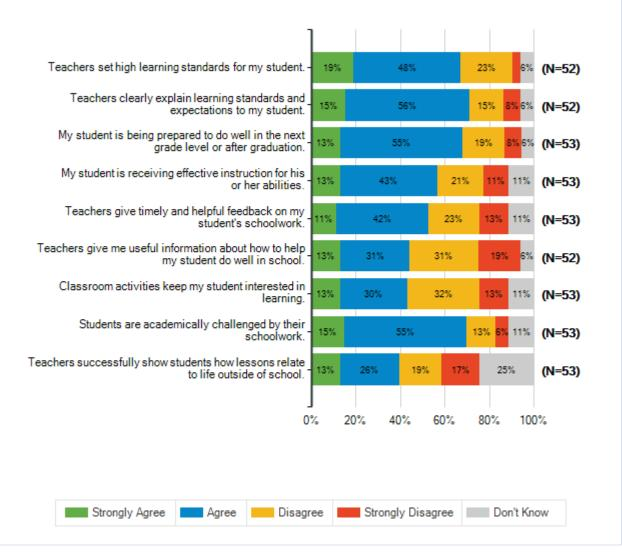
Students receive grades of A, B, C, D or F to report the quality of their work. What grade would you give the overall quality of the education at your student's school? On this scale, A represents outstanding, C is average and F is failing.



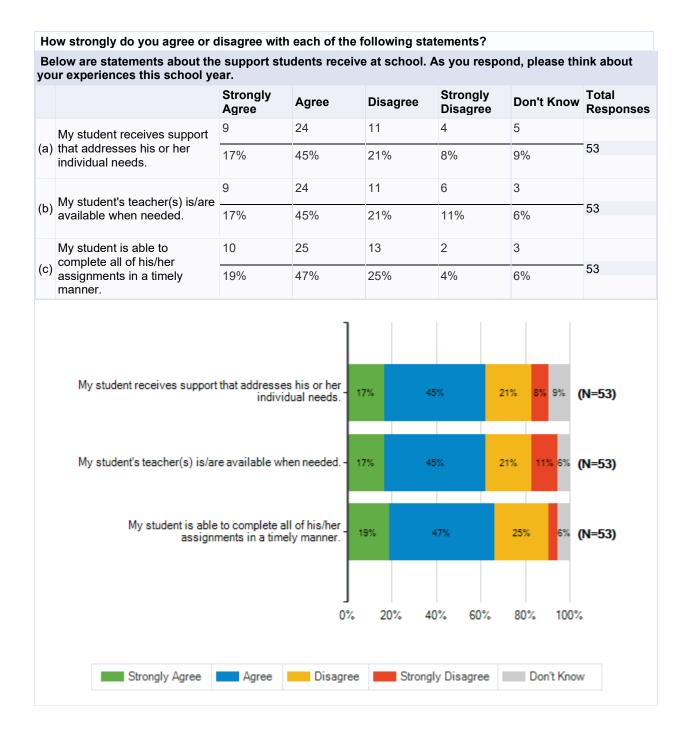
How strongly do you agree or disagree with each of the following statements?

Below are statements about the quality of education your student receives at this school. As you respond, please think about your experiences this school year.

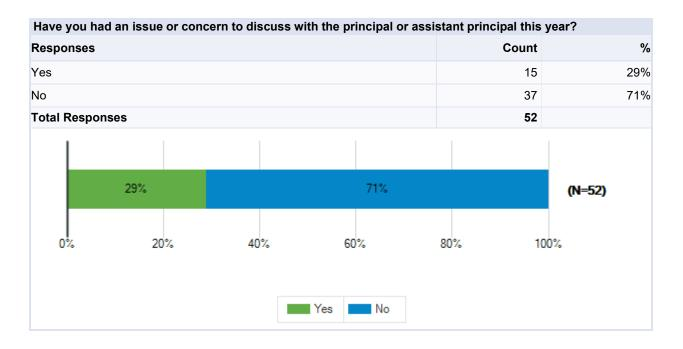
		Strongly Agree	Agree	Disagree	Strongly Disagree	Don't Know	Total Responses
	Teachers set high learning	10	25	12	2	3	
(a)	standards for my student.	19%	48%	23%	4%	6%	52
	Teachers clearly explain	8	29	8	4	3	
(b)	learning standards and expectations to my student.	15%	56%	15%	8%	6%	52
	My student is being prepared	7	29	10	4	3	
(c)	to do well in the next grade level or after graduation.	13%	55%	19%	8%	6%	53
	My student is receiving	7	23	11	6	6	
(d)	effective instruction for his or her abilities.	13%	43%	21%	11%	11%	53
	Teachers give timely and	6	22	12	7	6	
(e)	helpful feedback on my student's schoolwork.	11%	42%	23%	13%	11%	53
	Teachers give me useful	7	16	16	10	3	
(f)	information about how to help my student do well in school.	13%	31%	31%	19%	6%	52
	Ola	7	16	17	7	6	
(g)	Classroom activities keep my student interested in learning.	13%	30%	32%	13%	11%	53
	Students are academically	8	29	7	3	6	
(h)	challenged by their schoolwork.	15%	55%	13%	6%	11%	53
	Teachers successfully show	7	14	10	9	13	
(i)	students how lessons relate to life outside of school.	13%	26%	19%	17%	25%	53



	ow strongly do you agree or d	lisagree with	each of the	following sta	tements?		
	low are statements about the ur experiences this school ye		Idents receiv	ve at school. /	As you respo	nd, please thi	nk about
		Strongly Agree	Agree	Disagree	Strongly Disagree	Don't Know	Total Responses
	There is a teacher, counselor, or other staff member to	10	25	9	5	4	
(a)	whom my student can go to for help with a school problem.	19%	47%	17%	9%	8%	53
	There is a teacher, counselor, or other staff member to	10	24	10	4	5	
(b)	whom my student can go to for help with a personal problem.	19%	45%	19%	8%	9%	53
	Students receive the support they need to prepare for the	9	22	9	7	6	
(c)	next grade level/life after high school.	17%	42%	17%	13%	11%	53
	This school offers students a	13	30	5	2	3	
d)	variety of extracurricular activities.	25%	57%	9%	4%	6%	53
	There is a teacher, counsel to whom my student can go There is a teacher, counsel	to for help wit	th a school - problem.	19%	47% 1	17% 9% 8% (N=53)
	to whom my student can go to			19% 4	15% 1	9% 8% 9% (N=53)
	Students receive the suppor the next grade le			17% 42°	% 17%	13% 11% (
						10.0	N=53)
	This school o	ffers students extracurricula	a variety of	25%	57%	9% 6% (
	This school o	ffers students	a variety of				N=53)



		Strongly Agree	Agree	Disagree	Strongly Disagree	Don't Know	Total Responses
	The principal and assistant	8	20	10	11	4	
a)	principal(s) make decisions that are in the best interests of all students.	15%	38%	19%	21%	8%	53
	The principal and assistant principal(s) clearly	8	25	9	7	4	
))	communicate the school's goals for the upcoming school year.	15%	47%	17%	13%	8%	53
	The principal and assistant principal(s) are visible on	7	23	4	4	13	
c)	campus throughout the school day.	14%	45%	8%	8%	25%	51
	The principal and assistant	9	27	4	2	9	
1)	principal(s) are visible at school events.	18%	53%	8%	4%	18%	51
			pal(s) make				
	decisions that are	in the best int		15% 38%	19%	21% 8% (N=53)
	decisions that are The principal and ass communicate the school	in the best int istant princip 's goals for th	terests of all - students. bal(s) clearly be upcoming -		19% 7% 17		N=53) N=53)
	decisions that are The principal and ass communicate the school	in the best inf istant princip 's goals for th s	terests of all - students. val(s) clearly ie upcoming - school year.		_		
	decisions that are The principal and ass	in the best inf istant princip s goals for th s nt principal(s	terests of all - students. val(s) clearly e upcoming - school year. s) are visible		7% 17	% 13% 8% (
	decisions that are The principal and ass communicate the school The principal and assista	in the best inf istant princip 's goals for th nt principal(s roughout the nt principal(s	terests of all - students. val(s) clearly te upcoming - school year. school year. school day.	15% 4	7% 17	% 13% 8% (% 25% (N=53)
	decisions that are The principal and ass communicate the school The principal and assista on campus th	in the best inf istant princip 's goals for th nt principal(s roughout the nt principal(s	terests of all - students. val(s) clearly te upcoming - school year. s) are visible school day.	15% 4 14% 45'	7% 17	% 13% 8% (% 25% (N=53) N=51)

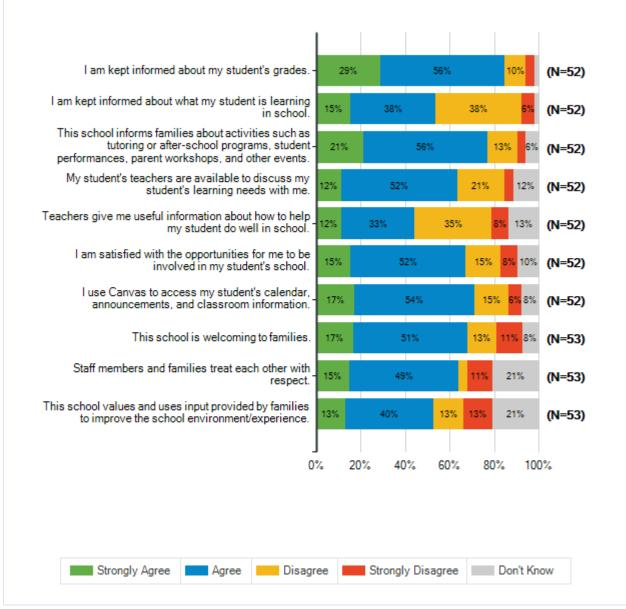


	bsp Ien you have had an issue o	r concorn to	discuss wit	h a school od	ministrator		
••1	ien you nave nau an issue o	Strongly Agree	Agree	Disagree	Strongly Disagree	Don't Know	Total Responses
		3	5	3	4	0	
a)	he or she was available to talk to you.	20%	33%	20%	27%	0%	15
	he or she was courteous	1	7	2	5	0	
b)	and listened to your concerns.	7%	47%	13%	33%	0%	15
	he or she responded to	1	5	4	5	0	
c)	your concerns in a professional manner.	7%	33%	27%	33%	0%	15
	he or she resolved your	1	1	3	10	0	
d)	concerns.	7%	7%	20%	67%	0%	15
						217	N-13)
	he or she wa	as available to	o talk to you	20% 33	% 20%	27%	N=15)
	he or she was court	eous and liste	concerns.	% 47%	13%	33% (N=15)
	he or she respon	ded to your co professio	oncerns in a mal manner. [_] 7	% 33%	27%	33% (N=15)
	he or she	e resolved you	ur concerns7	% <mark>7%</mark> 20%	67%	(N=15)
] 0%	20% 4	10% 60%	80% 100%	

How strongly do you agree or disagree with each of the following statements?

Below are statements about the relationship between you and your student's school. As you respond, please think about your experiences this school year.

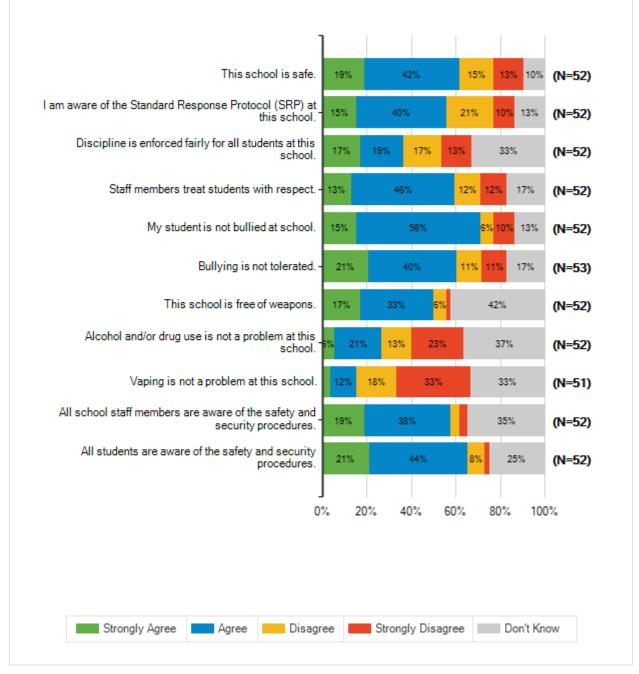
		Strongly Agree	Agree	Disagree	Strongly Disagree	Don't Know	Total Responses
	I am kant informed about my	15	29	5	2	1	
(a)	I am kept informed about my student's grades.	29%	56%	10%	4%	2%	52
	I am kept informed about	8	20	20	3	1	
(b)	what my student is learning in school.	15%	38%	38%	6%	2%	52
	This school informs families about activities such as tutoring or after-school	11	29	7	2	3	
(c)	programs, student performances, parent workshops, and other events.	21%	56%	13%	4%	6%	52
	My student's teachers are	6	27	11	2	6	
(d)	available to discuss my student's learning needs with me.	12%	52%	21%	4%	12%	52
	Teachers give me useful	6	17	18	4	7	
(e)	information about how to help my student do well in school.	12%	33%	35%	8%	13%	52
	I am satisfied with the	8	27	8	4	5	
(f)	opportunities for me to be involved in my student's school.	15%	52%	15%	8%	10%	52
	I use Canvas to access my	9	28	8	3	4	
(g)	student's calendar, announcements, and classroom information.	17%	54%	15%	6%	8%	52
	This subscription to	9	27	7	6	4	
(h)	This school is welcoming to families.	17%	51%	13%	11%	8%	53
		8	26	2	6	11	
(i)	Staff members and families treat each other with respect.	15%	49%	4%	11%	21%	53
	This school values and uses input provided by families to	7	21	7	7	11	
(j)	improve the school environment/experience.	13%	40%	13%	13%	21%	53



How strongly do you agree or disagree with each of the following statements?

Below are statements related to safety and behavior. As you respond, please think about your experiences this school year.

		Strongly Agree	Agree	Disagree	Strongly Disagree	Don't Know	Total Responses
		10	22	8	7	5	
(a)	This school is safe.	19%	42%	15%	13%	10%	52
	I am aware of the Standard	8	21	11	5	7	
(b)	Response Protocol (SRP) at this school.	15%	40%	21%	10%	13%	52
		9	10	9	7	17	
(c)	Discipline is enforced fairly for all students at this school.	17%	19%	17%	13%	33%	52
	Staff members treat students	7	24	6	6	9	
(d)	with respect.	13%	46%	12%	12%	17%	52
		8	29	3	5	7	
(e)	My student is not bullied at school.	15%	56%	6%	10%	13%	52
		11	21	6	6	9	
(f)	Bullying is not tolerated.	21%	40%	11%	11%	17%	53
	This school is free of	9	17	3	1	22	
(g)	weapons.	17%	33%	6%	2%	42%	52
	Alcohol and/or drug use is not	3	11	7	12	19	
(h)	a problem at this school.	6%	21%	13%	23%	37%	52
	Vaping is not a problem at	2	6	9	17	17	
(i)	this school.	4%	12%	18%	33%	33%	51
	All school staff members are	10	20	2	2	18	
(j)	aware of the safety and security procedures.	19%	38%	4%	4%	35%	52
	All students are aware of the	11	23	4	1	13	
(k)	safety and security procedures.	21%	44%	8%	2%	25%	52



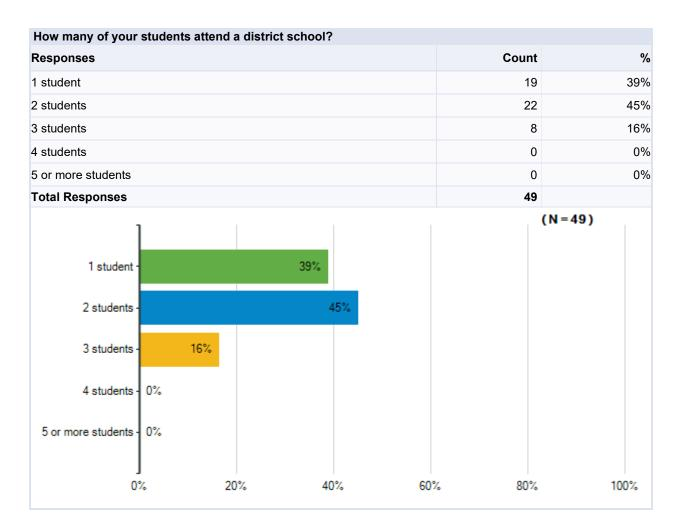
		Strongly Agree	Agree	Disagree	Strongly Disagree	Don't Know	Total Response
		10	27	5	2	8	
a)	My student's school is clean.	19%	52%	10%	4%	15%	52
		8	24	9	2	9	
b)	My student has the resources needed for classes.	15%	46%	17%	4%	17%	52
	My student's school is well- maintained, with working air	7	31	5	3	6	
(c)	conditioning and heat, adequate lighting, and well- kept grounds.	13%	60%	10%	6%	12%	52
	My student has the resou	irces needed	for classes	15% 4	6% 17	% 17% (N=52)
	My student's school is well- air conditioning and he	at, adequate	with working lighting, and - ept grounds.	13%	60%	10% 6% 12% (N=52)
			0%	20% 4	10% 60%	80% 100%	

Culture and ClimateThinking about Terry High School , how strongly do you agree or disagree with each of the following statements?

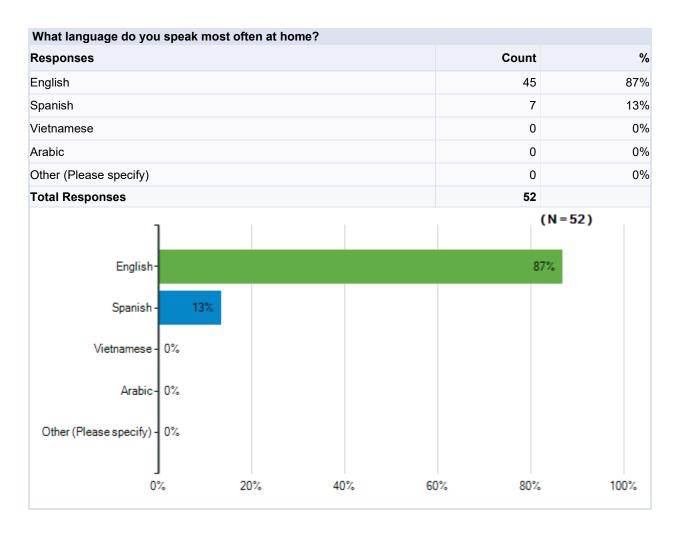
Culture and ClimateThinking about Terry High School , how strongly do you agree or disagree with each of the following statements?

		Strongly	Agree	Disagree	Strongly	Don't Know	Total
	Cabaal laadawa and staff at	Agree	-	Ū	Disagree		Responses
(a)	School leaders and staff at my student's school are	8	26	1	8	10	53
(a)	welcoming to families of all cultures.	15%	49%	2%	15%	19%	55
	School leaders and staff at my student's school are	9	24	1	8	11	
(b)	welcoming to families of all economic backgrounds.	17%	45%	2%	15%	21%	53
	School leaders and staff at my student's school are	9	24	2	7	11	
(c)	welcoming to families of all races/ethnicities.	17%	45%	4%	13%	21%	53
	School leaders and staff at	9	24	2	4	13	
(d)	my student's school are welcoming to families of all religions.	17%	46%	4%	8%	25%	52
	School leaders and staff at my student's school are	8	27	1	5	11	
(e)	welcoming to families who speak languages other than English.	15%	52%	2%	10%	21%	52
	School leaders and staff a welcoming	t my student's a to families of al	school are Il cultures	15% 49	1% 1	5% 19%	(N=53)
	welcoming School leaders and staff a welcoming to families of al	t my student's :	school are				(N=53) (N=53)
	welcoming to lamines of a	reconomic bac	kgrounds.				
	School leaders and staff a welcoming to familie	t my student's s es of all races/e	school are thnicities.	17% 45	5% 13	3% 21%	(N=53)
	School leaders and staff a welcoming	t my student's s to families of all	school are I religions.	17% 46	5% 81	<mark>%</mark> 25%	(N=52)
	School leaders and staff a welcoming to families who sp	t my student's s eak languages	school are other than - English.	15% 5	2% 1	0% 21%	(N=52)
			0%	20% 40	0% 60%	80% 100%	
	Strongly Agree	Agree	Disagree	e Strong	y Disagree	Don't Knov	v

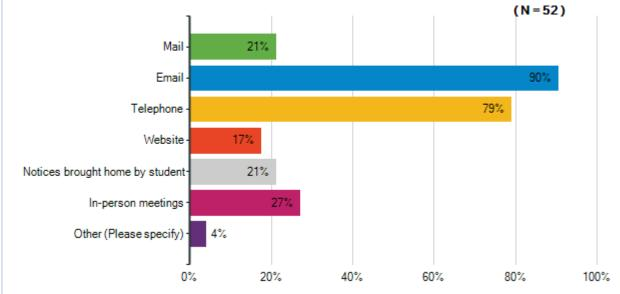
Responses			Count	%
Pre-Kindergarten			0	0%
Kindergarten			0	0%
Grade 1			0	0%
Grade 2			0	0%
Grade 3			0	0%
Grade 4			0	0%
Grade 5			0	0%
Grade 6			0	0%
Grade 7			0	0%
Grade 8			0	0%
Grade 9			16	31%
Grade 10			16	31%
Grade 11			9	17%
Grade 12			11	21%
Total Responses			52	
			(N=5	2)
Pre-Kindergarten - 0% Kindergarten - 0% Grade 1 - 0% Grade 2 - 0% Grade 3 - 0% Grade 4 - 0% Grade 5 - 0% Grade 5 - 0% Grade 6 - 0% Grade 7 - 0% Grade 8 - 0% Grade 9 - 0% Grade 10 - 0% Grade 11 - 0% Grade 12 - 0%	31% 31% 17%			
Grade 12 -	21%			



 Does your student re	ceive any of the following services at this	school?		
		Yes	No	Total Response
		8	41	
a) Special Education		16%	84%	49
		5	42	
b) English Language I	Learner	11%	89%	47
		6	40	
(c) Gifted Education		13%	87%	46
		12	38	
(d) Disability Accommo	dations (504 Plan)	24%	76%	50
		04.6		(14=49)
	Special Education - 16%	84%		(N=49)
	English Language Learner - 11%	89%		(N=47)
	Gifted Education - 13%	87%		(N=46)
C	visability Accommodations (504 Plan) - 24%	76%		(N=50)
	J 0% 20%	60% G0%	80% 1	00%
	Yes No			



What are the best ways for the school to communicate with you about	your student's edu	ication?
Responses	Count	%
Mail	11	21%
Email	47	90%
Telephone	41	79%
Website	9	17%
Notices brought home by student	11	21%
In-person meetings	14	27%
Other (Please specify)	2	4%
Total Unique Responses	52	
Total Responses	135	



Note: Multiple answers per participant possible. Percentages added may exceed 100 since a participant may select more than one answer for this question.

Count 49 1 1 1 0 0 0 0 0	% 94% 2% 2% 2% 0% 0%
1 1 1 0 0 0	2% 2% 2% 0% 0%
1 1 0 0 0	2% 2% 0% 0%
0 0 0	2% 0% 0%
0 0 0	0% 0%
0	0%
	0%
0	
	0%
0	0%
0	0%
52	
(N	=52)
	94%
	0 52